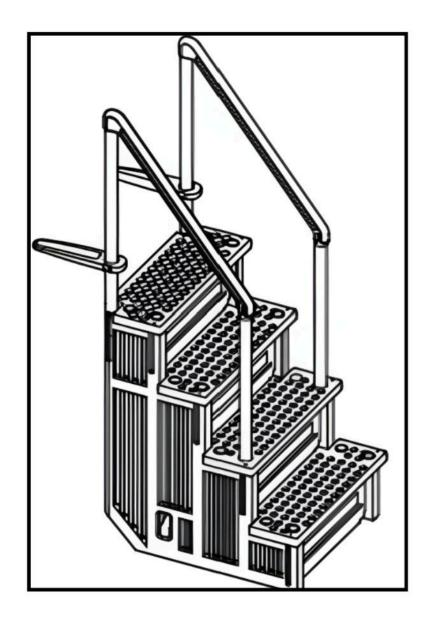
STP1 Pool Step Owner's Manual



STP1-W | STP1-G



GoPool

Warranty registration

Thank you for choosing GoPool! Register your product today to activate your warranty and get quick, hassle-free support when you need it.

Scar



or visit

GoPool.com/Warranty-Registration

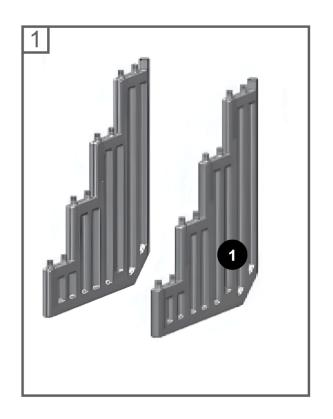


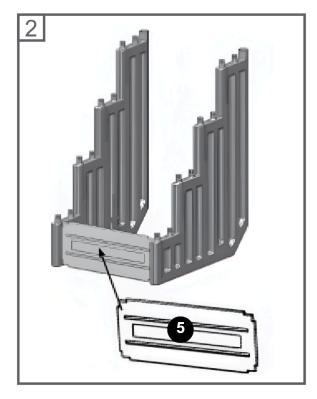
This equipment must be installed and serviced according to the information found in this manual. Improper installation can create hazards which could result in property damage, serious injury or death. Improper installation will void the warranty.

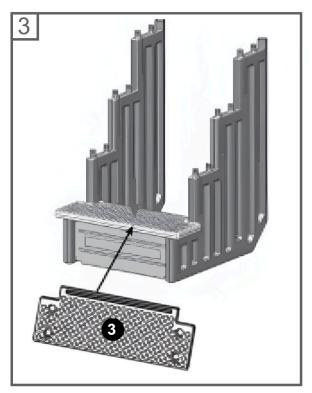
Table of Contents

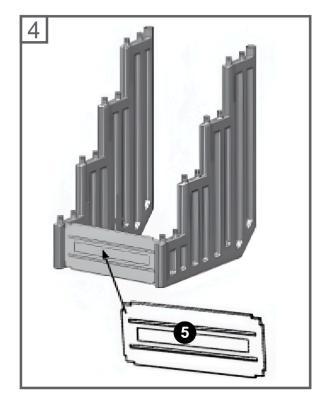
ASSEMBLY;	2
INSTRUCTIONS OF SAFETY	5
PIECES	6

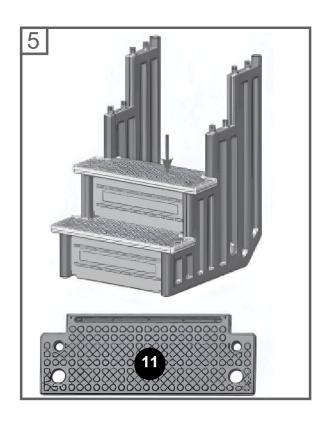
ASSEMBLY

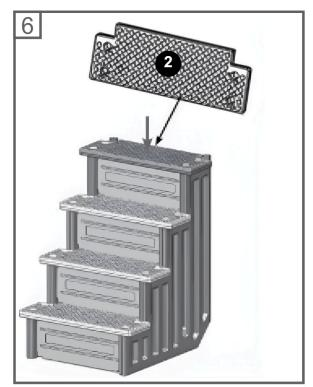




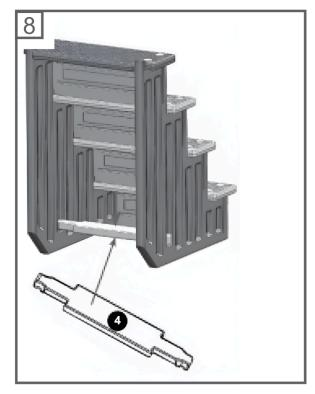






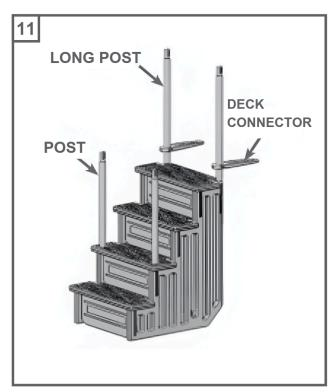








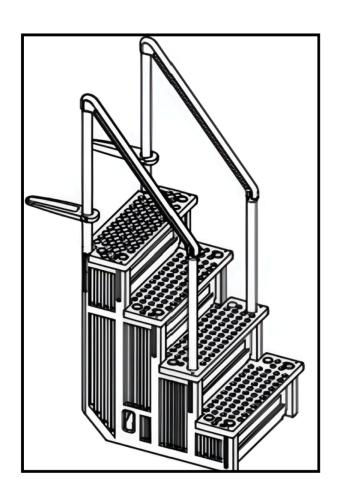


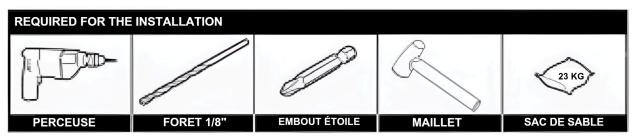




INSTRUCTION OF SAFETY

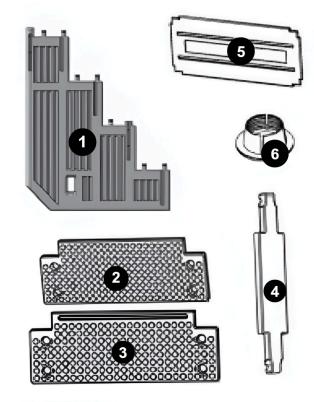
- THE DISTANCE IS ADJUSTABLE FROM 48 TO 54 INCHES (122CM TO 137CM)
- THE STAIR MUST BE INSTALLED ACCORDING TO THE INSTRUCTIONS OF THE MANUFACTURER.
- ONE PERSON AT THE SAME TIME ON THE STAIR.
- ALWAYS FACE THE STAIR TO ENTER OR COME OUT OF THE SWIMMING POOL
- NO JUMP OR DIVE FROM THE STAIR
- DO NOT SWIM BEHIND OR AROUND THE STAIR.

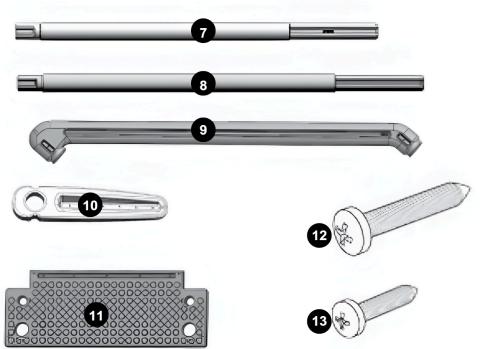




PIECES

PART NUMBER	DESCRIPTION	STP1
1	SIDE PANELS	2X
2	STEPS	1X
3	STEPS	2X
4	LOCATING RACK	1X
5	RISERS	4X
6	LOCK CAPS	16X
7	POST	2X
8	LONG POST	2X
9	HANDRAIL	2X
10	DECK CONNECTOR	2X
11	STEPS	1X
12	SCREW ST5. 5x30	4X
13	SCREW ST5. 5x20	16X





GoPool

Need parts or accessories?

GoPool.com